### **JULY 2021 RAN MEETING**

# MyReports and Useful Banner Screens – Part II



## Agenda

#### Detailed review of:

- Banner Screens
  - FRAGRNT Grant Maintenance Form
  - FRIGITD Grant Inception to Date Form
  - FTMACCI Account Index Code Maintenance Form
  - FRAAREV Grant Payments Entry
  - FRMFUND Research Accounting Fund Maintenance
- MyReports
  - FNRGSLB Grant Salary Labor Benefits Encumbrance Report
  - FRRGLDS Grant Ledger Detail Summary
  - FSRDISH Labor Distribution HSC
  - FNRECDS Effort Certification Detail and Summary Report
  - FRRCGES Contract and Grant Ledger Executive Report (aka Burn Rate Report)
- Resources and handout

# **Useful Banner Screens – Detailed Overview**

## Banner – Query vs. Entry

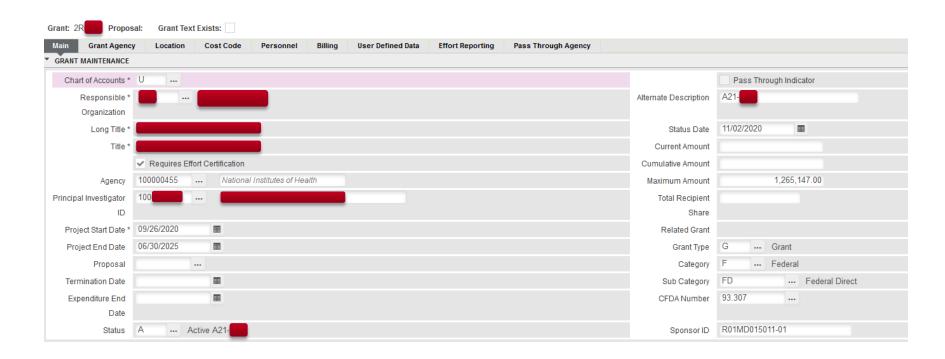
- The Banner Forms discussed are used differently depending on your Banner Access Role
  - Central Office staff have different roles that enable entry access
  - Departmental staff are able to query these forms for information on awards

### FRAGRNT- Grant Maintenance Form

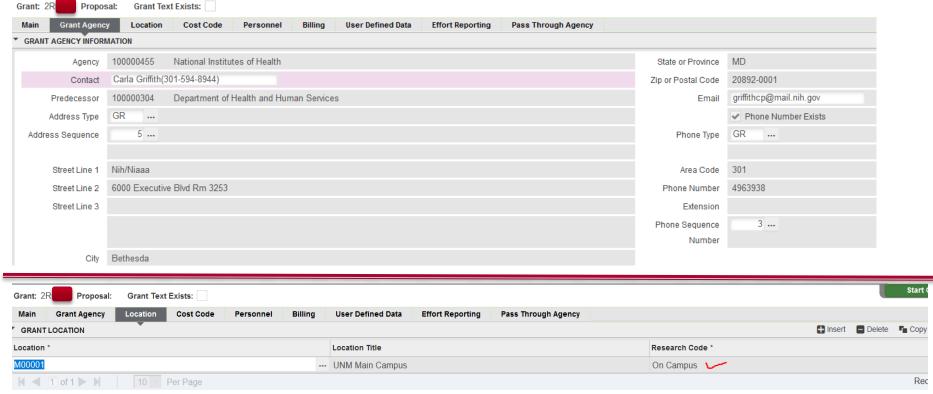
#### Main Screen to enter award from OSP Transmittal

- What information can you find?
  - If you have the Grant # you will find the Award #
  - PI/Agency and contact information/ Period of Performance/ Amount
  - Off campus or On campus
  - F&A Rate & F&A split indicator
  - Personnel (PI, FM, Dept Admin, Billing Accountant, OSP, Other Key Personnel, Chair)
  - Attributes (OSP Compliance/Reporting/ Billing type/Award Type)

### **FRAGNRT- Main**



## **FRAGRNT-Grant Agency and Location**



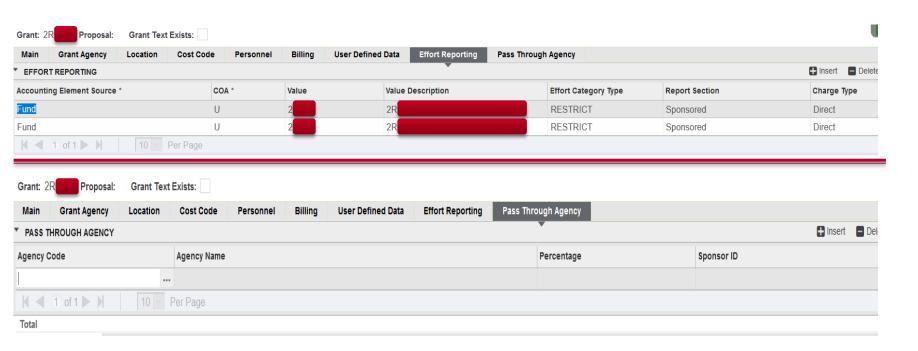
### **FRAGRNT-Cost Code and Personnel**

Grant: 2R Pro	posal: Grant	Text Exists:										
Main Grant Age	ency Location	on Cost Code	Personnel	Billing	User Defined Data	Effort Reporting	Pass Through	Agency				
▼ COST CODE												
	Indirect Cost Encumbering											
Chart of Account	ts U											
Indirect Cost Basi	is MTDC18		Cost Share Basis									
Indirect Cost Rat	te FRE161		Cost Share Rate									
Cod	Code											
Indirect Cost Charg	je F&ACHG		Cost Share Credit									
Account Cod									Account Code			
Indirect Cos	st 2EDUR	F&A split Edu	cation Research						Cost Share			
Grant: 2R	Proposal:	Grant Text	Exists:									
Grant: 2R	Proposal:	Grant Text	Exists: Cost Code	Perso	onnel Billin	ng User Def	ined Data	Effort Report	ing Pass Thro	ough Agency		
Grant: 2R				Perso	onnel Billin	ng User Def	ined Data	Effort Report	ing Pass Thro	ough Agency		
Grant: 2R	nt Agency			Perso	onnel Billin	ng User Def	ined Data	Effort Report	ing Pass Thro	ough Agency		
Grant: 2R Main Gran ▼ PERSONNEL	nt Agency	Location			onnel Billin	ng User Def	ined Data	Effort Report	ing Pass Thro	ough Agency		
Grant: 2R Main Gran ▼ PERSONNEL	ID indicator * 0	<b>Location</b> 00  01 P	Cost Code		onnel Billin	ng User Def	ined Data	Effort Report	ing Pass Thro	ough Agency		
Grant: 2R  Main Gran  ▼ PERSONNEL  Ir  Chart of Ac	ID indicator * 0	<b>Location</b> 00  01 P	Cost Code		onnel Billii	ng User Def	ined Data	Effort Report	iing Pass Thro	ough Agency		
Grant: 2R  Main Grant ▼ PERSONNEL  In Chart of Ac	ID Indicator * 0 ccounts	00 P	Cost Code		onnel Billi	ng User Def	ined Data	Effort Report	iing Pass Thro	ough Agency		

## **FRAGRNT-Billing and User Define Data**

Grant: 2R Propos				
Main Grant Agend	Location Cost Code Personnel Billing User Defined Data Effort Reporting Pass Through Agency			
BILLING				
Agency	100000455 National Institutes of Health			
PMS Code	DHHSMAIN: DHHS-LOC MAIN SUBACCOUNT-P	Last Invoice Number	6	
Billing Exclusion		1034 Billing Format		
Code		Extension		
Budget Limit Indicator	Total Budget ▼	Bill If Budget Line Exceeded		
Payment Fund Code	2RLHHP MR LOC DHHS Subacet P	Bill If Minimum Not	Y	
		Reached		
Undistributed Cash	A248 Unapplied Payments Loc Pms	Bill If Budget Total	N	
Receipt Account		Exceeded		
Refund Clearing Account	L308 Refunds Grants	Budget Check Source	Maximum Billing Limit	
Billing Address Type	GR	Billing Start Date	09/26/2020	
Sequence Number	5	Billing End Date 06/30/2025		
Billing Limits				
Minimum	0.00	Maximum 1,265,147.00		
Cumulative	91,538.97	Deferred Account	L3G0 Unearned Revenue	
		Code		
Grant: 2R Prop	osal: Grant Text Exists:			
Main Grant Age	cy Location Cost Code Personnel Billing User Defined Data Effort Reporting Pass Through A	gency		
USER DEFINED DATA	· · · · · · · · · · · · · · · · · · ·			
Literal *		Value	Value Description	
AWARD TYPE		SNAP	DHHS SNAP	
BILLING TYPE		LOC	Letter of Credit	
OSP COMPLIANCE		IRB	IRB Protocol Pending	
PATENT REPORT		PATENT	Patent Report required	
REPORTING		REPORT	Report information	
	THE HALVERCLTY OF NEW MEYLO	c 0		

# FRAGRNT- Effort Reporting and Pass Through Agency

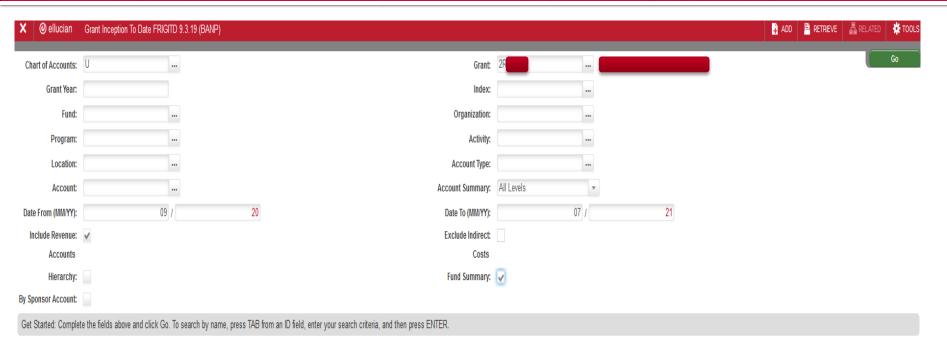


## **FRIGITD- Grant Inception to Date**

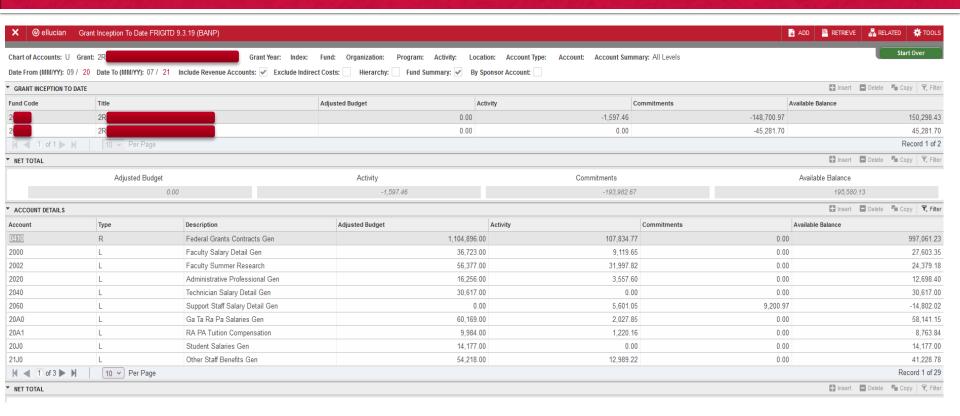
### Award Budget

- What information can you find?
  - Expenditures/ Remaining Balance/ Commitments
  - Any contingencies against the budget- Limited spending
  - Subaward Budget
  - Multiple Funds- Indication of Multiple PI's or Carryover is not allowed
- Running the report
  - By Grant/ Fund/ Index
  - Inception to date/ Monthly/ Quarterly
  - Include Revenue and Fund Summary

## **FRIGITD- Grant Inception to Date**



## FRIGITD- Grant Inception to Date- Cont

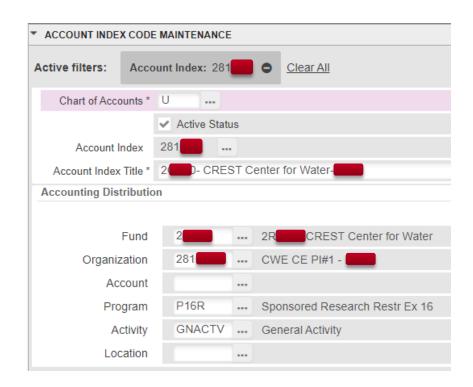


## **FRIGITD- Grant Inception to Date**

Chart of Accounts:	U Grant: 2RC	Grant Year: Inde	x: Fund: Organization: Program: Activity: Loca	ation: Account Type: Account: Account Sur	nmary: All Levels	Start Over
Date From (MM/YY):		07 / 21 Include Revenue Accounts: 🗹 Exclude In	direct Costs: Hierarchy: Fund Summary: 🗹 By S	Sponsor Account:		
Account	Туре	Description	Adjusted Budget	Activity	Commitments	Available Balance
2020	L	Administrative Professional Gen	16,256.00	3,557.60	0.00	12,698.40
2040	L	Technician Salary Detail Gen	30,617.00	0.00	0.00	30,617.00
2060	L	Support Staff Salary Detail Gen	0.00	5,601.05	9,200.97	-14,802.02
20A0	L	Ga Ta Ra Pa Salaries Gen	60,169.00	2,027.85	0.00	58,141.15
20A1	L	RA PA Tuition Compensation	9,984.00	1,220.16	0.00	8,763.84
20J0	L	Student Salaries Gen	14,177.00	0.00	0.00	14,177.00
21J0	L	Other Staff Benefits Gen	54,218.00	12,989.22	0.00	41,228.78
3100	E	Office Supplies General	2,100.00	1,654.44	0.00	445.56
3140	E	Computer Software Gen	1,000.00	0.00	0.00	1,000.00
3150	E	Computer Supplies <\$5,001	0.00	436.51	0.00	-436.51
3180	E	Non Capital Equipment <\$5,001	20,000.00	757.48	0.00	19,242.52
3189	E	Tagged Non-Capital Equipmnt <\$5,001	7,000.00	1,327.78	0.00	5,672.22
31A0	E	Business Food - Local	10,872.00	0.00	0.00	10,872.00
31C0	E	Dues Memberships Gen	7,865.00	0.00	0.00	7,865.00
31K0	E	Postage Gen	0.00	41.20	0.00	-41.20
3800	E	In State Travel Gen	13,320.00	0.00	0.00	13,320.00
3820	E	Out Of State Travel Gen	10,559.00	0.00	0.00	10,559.00
4640	E	Participant Incentives Gen	19,640.00	2,459.53	0.00	17,180.47
6370	E	Printing/Copying/Binding Gen	2,400.00	0.00	0.00	2,400.00
7060	E	Facility Rent Expense Gen	1,500.00	0.00	0.00	1,500.00
8700	E	Subcontracts Not For Profit Gen	110,000.00	0.00	0.00	110,000.00
8725 🗶	E	Sub Jemez Pueblo	100,000.00	0.00	38,000.00	62,000.00
87FE×	E	Sub Torreon-Star Lake	55,000.00	0.00	25,000.00	30,000.00
87V6 🔀	E	Sub Mescalero Apache Tribe	100,000.00	0.00	38,000.00	62,000.00
87V7 ×	E	Sub Ramah Navajo School	100,000.00	0.00	38,500.00	61,500.00
89Z0	E	★ F and A Expense Gen	265,119.00	36,241.94	0.00	228,877.06

#### FTMACCI — Account Index Code Maintenance Form

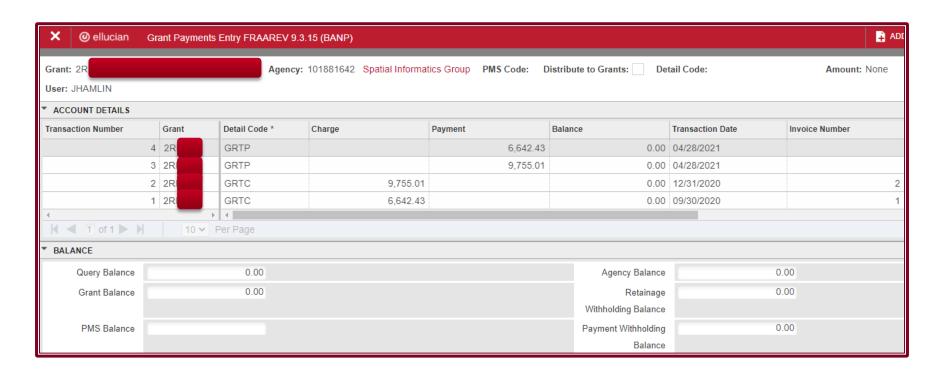
- Use in query mode to find FOPA elements of an index or fund (if only one is known)
- Grant # can also be determined based on Fund Title



### **FRAAREV – Grant Payments Entry**

- This form shows invoices (charges) and payments received from the sponsor.
- Used by C&G fiscal monitors to bill and C&G cash accountants to apply wire and check payments received.
- Bill/Invoice detail code shows as GRTC
- Payments received show as GRTW (Wire) or GRTP (Checks)

### **FRAAREV – Grant Payments Entry**

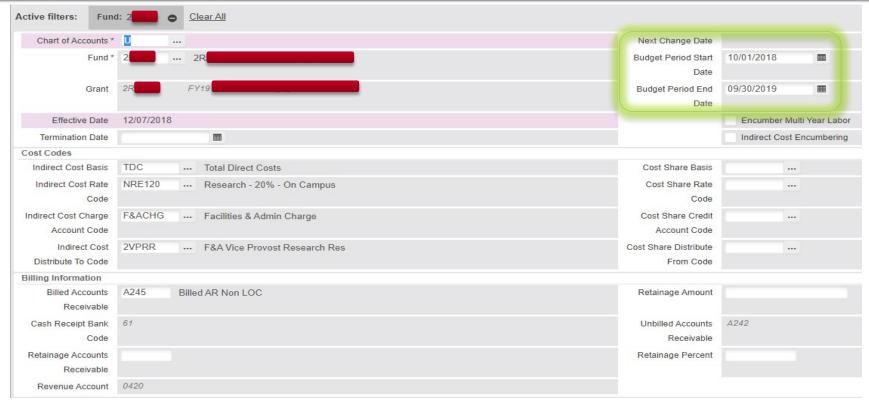


## FRMFUND – Research Accounting Fund Maintenance

- FRMFUND data includes:
  - Fund Code and Title
  - Grant Code and Title
  - Effective Date
  - Indirect Cost Basis (i.e. TDC or MTDC)
  - Indirect Cost Rate
  - Indirect Cost Distribution Info
  - Budget Period Start Date
  - Budget Period End Date

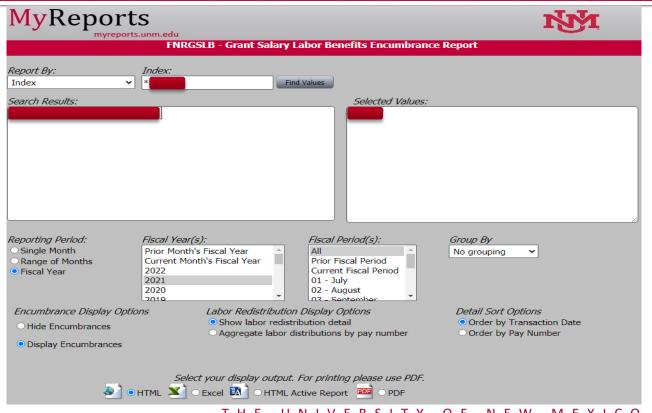
FYI...Budget period means the time interval from the start date of a funded portion of an award to the end date of that funded portion during which recipients are authorized to expend the funds awarded, including any funds carried forward or other revisions pursuant to §200.308.

## FRMFUND – Research Accounting Fund Maintenance



# Useful MyReports – Detailed Overview

## **FNRGSLB – Grant Salary Labor Benefits Encumbrance Report**



#### Run by:

- Index/Name/Banner
   ID/Fund/ Grant
- Fiscal year/Month/Range of months
- 3. Display Encumbrances

## FNRGSLB – Grant Salary Labor Benefits Encumbrance Report by Fiscal Year

The University of New Mexico

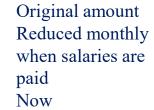
FNRGSLB - Grant Salary Labor Benefits and Encumbrance Report by Index

For Fiscal Years: 2021

Selected Indexes: '8XXXXX'

	Trans Date	Calend Year	ar PaylD	Trans Code	Labor	Fringe FICA (2110 2120)	Fringe Ret. (2140)	Fringe Ins. (2160)	Fringe UE-Comp (2180)	Fringe WC-Comp (21A0)	Prof Liability (21C0)	Fringe Other (21J0)	Total Fringe	Salary Encumbrance
Index: 8XXXXX - Grant: 2	2XXXX - Fund: 2	XXXX -	Accour	nt: 20A0										
Example, John 100000000														
EXAMPLE, JOHN	11-19-2020				.00	.00	.00	.00	.00	.00	.00	.00	.00	9,590.00
EXAMPLE, JOHN	01-26-2021				.00	.00	.00	.00	.00	.00	.00	.00	.00	(1,918.00)
EXAMPLE, JOHN	01-29-2021	2021	5R1	0	1,918.00	.00	.00	.00	.00	.00	.00	.00	.00	.00
EXAMPLE, JOHN	02-23-2021				.00	.00	.00	.00	.00	.00	.00	.00	.00	(1,918.00)
EXAMPLE, JOHN	02-26-2021	2021	5R2	0	1,918.00	.00	.00	.00	.00	.00	.00	.00	.00	.00
EXAMPLE, JOHN	03-26-2021				.00	.00	.00	.00	.00	.00	.00	.00	.00	(1,918.00)
EXAMPLE, JOHN	03-31-2021	2021	5R3	0	1,918.00	.00	.00	.00	.00	.00	.00	.00	.00	.00
EXAMPLE, JOHN	04-27-2021				.00	.00	.00	.00	.00	.00	.00	.00	.00	(1,918.00)
EXAMPLE, JOHN	04-30-2021	2021	5R4	0	1,918.00	.00	.00	.00	.00	.00	.00	.00	.00	.00
Subtotal:					7,672.00	.00	.00	.00	.00	.00	.00	.00	.00	1,918.00
Total: Index: 8XXXXX - 0	Frant: 2XXXX - F	und: 2)	XXXX - A	Account: 20A0	7,672.00	.00	.00	.00	.00	.00	.00	.00	.00	1,918.00
Index: 8XXXXX - Grant: 2	2XXXX - Fund: 2	XXXX -	Accour	nt: undefined										
Example, John 1000000	00													
EXAMPLE, JOHN	01-29-2021	2021	5R1	0	.00	.00	.00	.00	.00	.00	.00	1.34	1.34	.00
EXAMPLE, JOHN	02-26-2021	2021	5R2	0	.00	.00	.00	.00	.00	.00	.00	1.34	1.34	.00
EXAMPLE, JOHN	03-31-2021	2021	5R3	0	.00	.00	.00	.00	.00	.00	.00	1,888.82	1,888.82	.00
EXAMPLE, JOHN	04-30-2021	2021	5R4	0	.00	.00	.00	.00	.00	.00	.00	1.34	1.34	.00
Subtotal:					.00	.00	.00	.00	.00	.00	.00	1,892.84	1,892.84	.00
Total: Index: 8XXXXX - G	Grant: 2XXXX - F	und: 2)	XXX	Account:										
undefined					.00	.00	.00	.00	.00	.00	.00	1,892.84	1,892.84	.00
Grand Total:					7,672.00	.00	.00	.00	.00	.00	.00	1,892.84	1,892.84	1,918.00

#### Encumbrance



Health Insurance \$1,888.82-\$1.34

Page 1 of 1 Date/Time: 05/06/2021 4:22PM Version 1.2

## **FNRGSLB – Grant Salary Labor Benefits Encumbrance Report by Range of Months**

#### The University of New Mexico

FNRGSLB - Grant Salary Labor Benefits and Encumbrance Report by Index

For the months of February 2021 through March 2021

Selected Indexes: '8XXXXX'

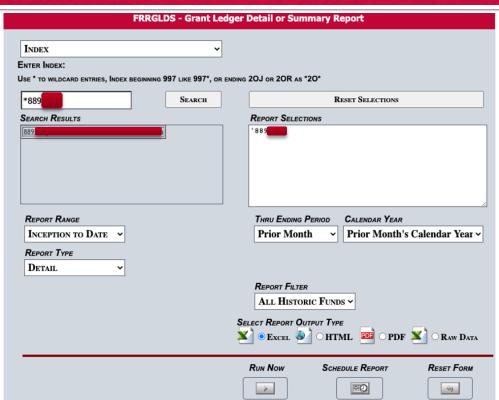
Indov: 8YYYYY Gra	Trans Date	Calendar Year	PayID	Trans Code	Labor	Fringe FICA (2110 2120)	Fringe Ret. (2140)	Fringe Ins. (2160)	Fringe UE-Comp (2180)	Fringe WC-Comp (21A0)	Prof Liability (21C0)	Fringe Other (21J0)	Total Fringe	Salary Encumbrance
	Index: 8XXXXX - Grant: 2XXXX - Fund: 2XXXX - Account: 20A0  EXAMPLE, JOHN 100000000													
EXAMPLE, JOHN	02-23-2021				.00	.00	.00	.00	.00	.00	.00	.00	.00	(1,918.00)
EXAMPLE, JOHN	02-26-2021	2021	5R2	0	1,918.00	.00	.00	.00	.00	.00	.00	.00	.00	.00
EXAMPLE, JOHN	03-26-2021				.00	.00	.00	.00	.00	.00	.00	.00	.00	(1,918.00)
EXAMPLE, JOHN	03-31-2021	2021	5R3	0	1,918.00	.00	.00	.00	.00	.00	.00	.00	.00	.00
Subtotal: EXAMPLE,	JOHN				3,836.00	.00	.00	.00	.00	.00	.00	.00	.00	(3,836.00)
Total: Index: 8XXXXX	- Grant: 2XXXX	- Fund:	2XXXX	Account: 20A0	3,836.00	.00	.00	.00	.00	.00	.00	.00	.00	(3,836.00)
Index: 8XXXXX - Gran	nt: 2XXXX - Fun	d: 2XXXX	- Acco	unt: undefined										
EXAMPLE, JOHN 100	000000													
EXAMPLE, JOHN	02-26-2021	2021	5R2	0	.00	.00	.00	.00	.00	.00	.00	1.34	1.34	.00
EXAMPLE, JOHN	03-31-2021	2021	5R3	0	.00	.00	.00	.00	.00	.00	.00	1,888.82	1,888.82	.00
Subtotal: EXAMPLE,	JOHN				.00	.00	.00	.00	.00	.00	.00	1,890.16	1,890.16	.00
Total: Index: 8XXXXX	- Grant: 2XXXX	- Fund:	2XXXX	Account: undefined	.00	.00	.00	.00	.00	.00	.00	1,890.16	1,890.16	.00
Grand Total:					3,836.00	.00	.00	.00	.00	.00	.00	1,890.16	1,890.16	(3,836.00)

Monthly encumbrance used

Running the report by Range of Months is not useful for getting the encumbrance at the current moment

Page 1 of 1 Date/Time: 05/06/2021 3:49PM Version 1.2

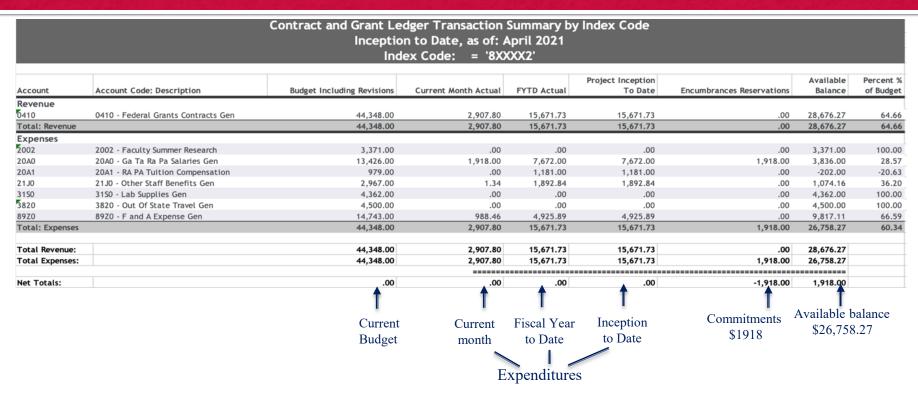
## FRRGLDS – Grant Ledger Detail or Summary Report



#### Run by:

- Index/PI Name or Banner ID/Fund/ Grant/Org
- Month/Range of months/Inception to date
- 3. Summary or Detail mode

## FRRGLDS - Contract and Grant Ledger Transaction Detail by Index Code - Inception to Date Summary



## FRRGLDS - Contract and Grant Ledger Transaction Detail by Index Code - Inception to Date - Detail

			Conti	Inception	edger Transaction Detail b n to Date, as of: April 2021		de				
Index Code: = '8XXXX2'											
	Account	Account Description	Trans Date	Initiator	Transaction Description	Doc ID	Doc Type	Rule Class	Budget	Actuals	Encumbrance Reservation
XXXX2 - I	ž.										
	deral Gran 0410	rts Contracts Gen Federal Grants Contracts Gen	5/19/20	ETRUJILLO4	2RQC8/OB01 Grant/Budget	X0053820	JV	BD01	44,347.00	.00	.0
	0410										
OTAL 041		Federal Grants Contracts Gen	1/31/21	HAWWITT	Grant - Accrued Revenue	G0112349	JV	GRRV	.00	2,907.80 15,671.73	0.
-		ner Research							44,340.00	13,071.73	
	2002	Faculty Summer Research	5/19/20	ETRUJILLO4	2RQC8/OB01 Grant/Budget	X0053820	JV	BD01	3,371.00	.00	.0
OTAL 200		racticy summer research	37.17720	LINOSILLOT	Inquiriosof Granti budget	70033020	31	0001	3,371.00	.00	.0
0A0 - Ga	Ta Ra Pa S	Salaries Gen									
	20A0	Ga Ta Ra Pa Salaries Gen	5/19/20	ETRUJILLO4	2RQC8/OB01 Grant/Budget	X0053820	JV	BD01	13,426.00	.00	.0
	20A0	Ga Ta Ra Pa Salaries Gen	11/19/20	HRAPPWORX	Encumbrance Salaries (Orig	F0283867	JV	HENC	.00	.00	9,590.0
	20A0	Ga Ta Ra Pa Salaries Gen	1/26/21	HRAPPWORX	Encumbrance Salaries (Adj)	F0286456	JV	HENA	.00	.00	-1,918.0
	20A0	Ga Ta Ra Pa Salaries Gen	1/29/21	HRAPPWORX	HR Payroll 2021 5R 1 0	F0286527	JV	HGNL	.00	1,918.00	.0
	20A0	Ga Ta Ra Pa Salaries Gen	4/27/21	HRAPPWORX	Encumbrance Salaries (Adj)	F0290194	JV	HENA	.00	.00	-1,918.0
	20A0	Ga Ta Ra Pa Salaries Gen	4/30/21	HRAPPWORX	HR Payroll 2021 5R 4 0	F0290253	JV	HGNL	.00	1,918.00	.0
OTAL 20A		au ru ru ru sulurius uur		1110011110111				110112	13,426.00	7,672.00	1,918.0
0A1 - RA	PA Tuition	n Compensation									
	20A1	RA PA Tuition Compensation	5/19/20	ETRUJILLO4	2RQC8/OB01 Grant/Budget	X0053820	JV	BD01	979.00	.00	.0
	20A1	RA PA Tuition Compensation	3/15/21	FINANCEAPPWORX	202110:101669997:Thxxx Maxxxx	J0697840	JV	JFL	.00	1,181.00	.0
TOTAL 20A	1								979.00	1,181.00	.0
		enefits Gen									
	21J0	Other Staff Benefits Gen	5/19/20	ETRUJILLO4	2RQC8/OB01 Grant/Budget	X0053820	JV	BD01	2,967.00	.00	.0
	21J0	Other Staff Benefits Gen	2/26/21	HRAPPWORX	HR Payroll 2021 5R 2 0	F0287667	JV	HGRB	.00	1.34	.0
	21J0	Other Staff Benefits Gen	3/31/21	HRAPPWORX	HR Payroll 2021 5R 3 0	F0288991	JV	HGRB	.00	1,888.82	.0
OTAL 21J	0								2,967.00	1,892.84	.0
150 - Lab	Supplies	Gen									
	3150	Lab Supplies Gen	5/19/20	ETRUJILLO4	2RQC8/OB01 Grant/Budget	X0053820	JV	BD01	4,362.00	.00	.0
OTAL 31S	0				200				4,362.00	.00	.0
		Travel Gen									
	3820	Out Of State Travel Gen	5/19/20	ETRUJILLO4	2RQC8/OB01 Grant/Budget	X0053820	JV	BD01	4,500.00	.00	.0
OTAL 382									4,500.00	.00	.0
	nd A Expe										
	89Z0	F and A Expense Gen	5/19/20	ETRUJILLO4	2RQC8/OB01 Grant/Budget	X0053820	JV	BD01	14,742.00	.00	.0
	89Z0	F and A Expense Gen	3/31/21	HAWWITT	Grant - Indirect Cost Charge	G0113503	JV	GRIC	.00	1,960.51	.0
	89Z0	F and A Expense Gen	4/30/21	HAMMITT	Grant - Indirect Cost Charge	G0114029	JV	GRIC	.00	988.46	.0
OTAL 89Z	0								14,743.00	4,925.89	.0
	Total Rev:								44,348.00	15,671.73	.0
	Total Exp:								44,348.00	15,671.73	1,918.0
	. Juli Exp.								44,346.00		.,,
	Net:								.00	.00	1,918.0

0410: Revenue Offset (Deferred Grant)

→ 2002: PI summer research – month paid and amount

20A0: salary expenditures with RAs from

Jan to April – by months

salary encumbrance at the report date

20A1: tuition amount, date paid and NAME

of the student paid

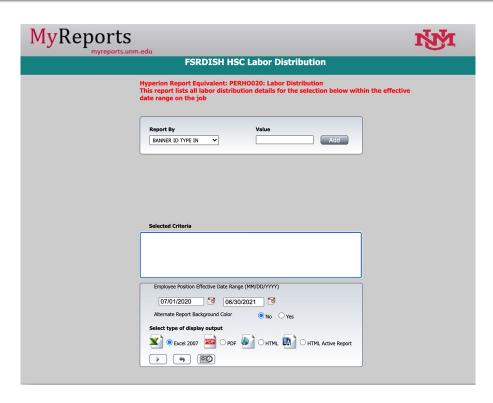
21J0: Total benefits each month

31S0: each lab supply

3820: each travel expense

\*\*\* 89Z0: F&A charged (Deferred Grant)

### **FSRDISH - Labor Distribution HSC**



Under HSC reports, not All Campus Reports

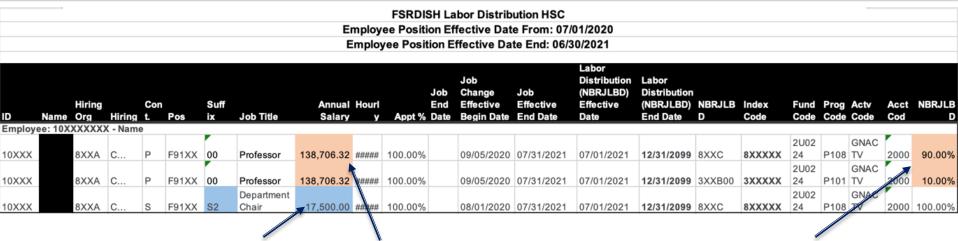
#### Run by:

- 1. Org/Index/EE name or Banner ID
- 2. Effective Date Range

### **FSRDISH - Labor Distribution HSC**

Annual salary amount:

\$138,706



SAC and 90% from Annual Salary are paid on index 8XXXXX 10% from Annual salary is paid on index 3XXXXX

SAC

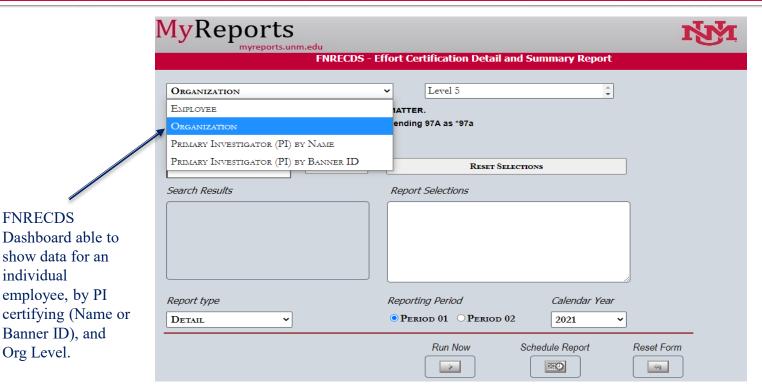
\$17,500

Labor Distribution = % from Annual Salary w/o SAC 90% from \$138,706 on index 8XXXXX 10% from \$138,706 on index 3XXXXX

# **FNRECDS – Effort Certification Detail and Summary Report**

- Displays both detail and summary payroll information based on the effort certification reporting period selected.
- Report can be run by Employee, Org, and PI (both Name and Banner ID)
- Run report type in "detail" and "detail with account" to show individual pay period percentages and allocations to the total reported in the effort report for the six-month effort report period. The only difference between "detail" and "detail with account" is that detail will not show Banner account codes, only monthly distribution by index.
- Run report type in "summary" to create a hard copy of the effort certification for manual signature by the PI if an electronic certification cannot be done in Self Service.
- IMPORTANT NOTE: Due to the demise of ePrint reports FRROEC01 and FRROEC02, the summary report type will generate the same information previously contained in these reports.

## **FNRECDS – Effort Certification Detail and Summary Report**



**FNRECDS** 

individual

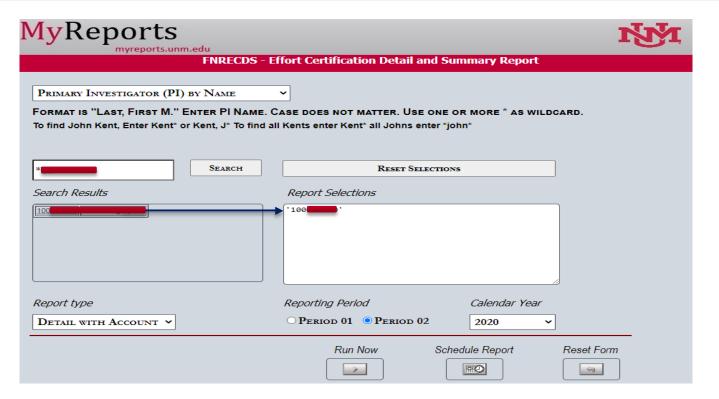
Org Level.

Dashboard able to show data for an

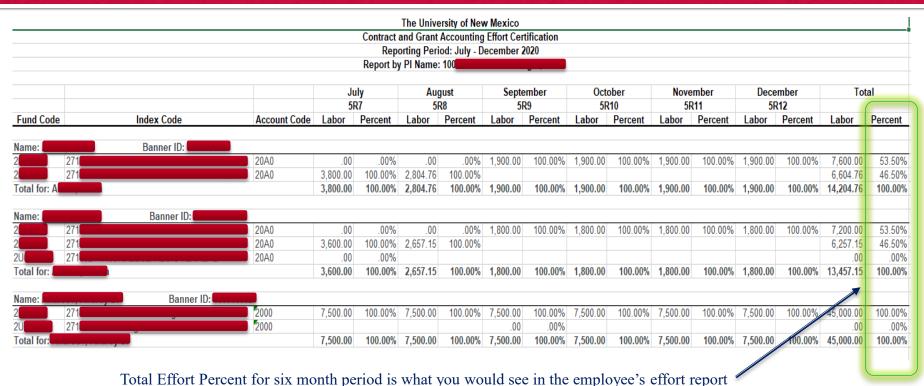
employee, by PI

Banner ID), and

# FNRECDS – Effort Certification Detail and Summary Report



## **FNRECDS – Effort Certification Detail and Summary Report – Detail With Account**



## FNRECDS – Effort Certification Detail and Summary Report - Summary

#### The University of New Mexico Contract and Grant Accounting Effort Certification Reporting Period: July - December 2020

Grant Code - I	ndex Code - Index Title - Account Code	Current Earnings	Current Adjustment	Period Earnings	Percent of Effort
Name:	Banner ID: 100				
2R		.00	13,540.72	13,540.72	49.71%
2R 2R		.00	3,299.35	3,299.35	12.11%
2R		.00	8,070.69	8,070.69	29.63%
2R		.00	2,330.50	2,330.50	8.56%
2U		27,241.26	-27,241.26	.00	.00%
Total for: Milford, Eliz	abeth R.	27,241.26	.00	27,241.26	100.00%

Salary and Wage charges for the above Index Code(s) have been reviewed and are reasonable representatives of effort applied and charged to this project.

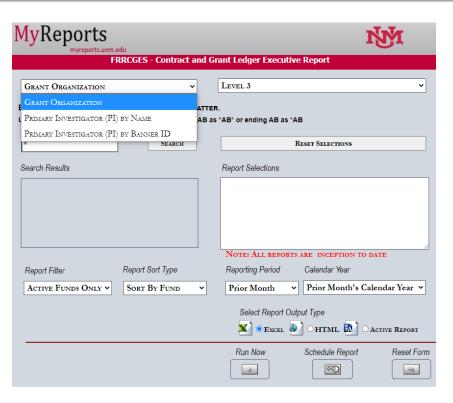
Signature of Investigator, Director or Department Chairperson, Date

To be in compliance with the Federal Government Regulations under OMB 2CFR200 Uniform Guidance, the signed form must be available for inspection by Federal Auditors.

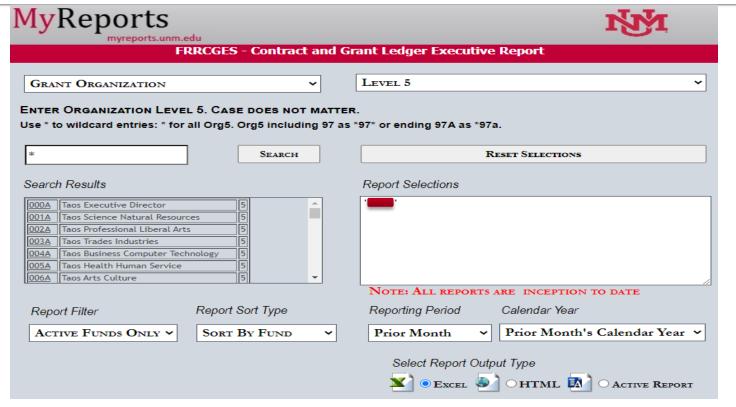
Return completed form to Main Campus Contract and Grant Accounting, UNM Business Center, MSC01 1245 or HSC Contract and Grant Accounting, MSC09 5225.

- Report Type: <u>Summary</u>
- For use when certifying in the Employee Dashboard (Effort Module) is not feasible.
- Requires signature from Pl or Dean/Director/Dept Chair
- Requires CGA to close effort report in system

- Displays a high-level overview for your grant organization.
- Very useful in terms of getting a "big picture" of the restricted indices for your organization. This report can be very useful in helping you monitor the spending rate on your organization's awards (i.e., burn rate). It displays percent of budget used and percent of time used for each index. This can help you in assisting your PIs in managing their expenditures to ensure that they are able to complete their research according to budget.



- FRRCGES Dashboard was recently updated to provide better options for running report:
  - By Grant Org Level (1-8)
  - By PI (Name or Banner ID)



- You want your burn rate (% of time used % of budget used) to be as close to zero as possible.
- Positive burn rate indicates more time used than budget (underspending)

FRRCGES - The University of New Mexico 07/08/2021

Negative burn rate indicates more budget used than time (overspending)

	Budget	Project				Percent	Percent			
	Including	Inception	En	cumbrances/	Available	% Budget	% Time		Budget	Budget
X	Revisions	to Date	R	eservations	Balance	Used	Used	Burn Rate	Start Date	End Date
3	\$ 19,800.00	\$ 18,971.88	\$	.00	\$ 828.12	95.82%	100.00%	4.18%	03/01/2019	06/30/2021
	\$ 75,060.06	\$ 60,627.08	\$	10,000.00	\$ 4,432.98	80.77%	70.01%	(10.76%)	03/01/2019	06/30/2022
	\$ 160,251.00	\$ 65,801.65	(\$	.00)	\$ 94,449.35	41.06%	43.15%	2.08%	09/26/2020	06/30/2022
	\$ 1,104,896.00	\$ 107,834.77	S	139,500.00	\$ 857,561.23	9.76%	43.15%	33.39%	09/26/2020	06/30/2022
	\$ 2,000.00	\$ 1,776.48	\$	.00	\$ 223.52	88.82%	120.83%	32.01%	06/01/2021	06/25/2021
	\$ 737,373.00	\$ 28,652.96	\$	110,486.00	\$ 598,234.04	3.89%	16.55%	12.66%	09/01/2020	08/31/2025
	\$ 762,567.00	\$ 59,950.60	\$	.00	\$ 702,616.40	7.86%	16.55%	8.69%	09/01/2020	08/31/2025
	\$ 100,000.00	\$ 12,277.58	\$	.00	\$ 87,722.42	12.28%	66.21%	53.93%	11/01/2020	10/31/2021
	\$ 1,250.00	\$ .00	\$	.00	\$ 1,250.00	.00%	28.47%	28.47%	03/01/2021	04/30/2022
	\$ 13,764.00	\$ 12,473.93	(\$	.00)	\$ 1,290.07	90.63%	108.24%	17.61%	06/01/2020	05/31/2021
	\$ 49,995.00	\$ 44,495.00	(\$	.00)	\$ 5,500.00	89.00%	100.46%	11.46%	11/23/2020	06/29/2021
	\$ 800,591.00	\$ .00	\$	.00	\$ 800,591.00	.00%	7.97%	7.97%	06/01/2021	05/31/2022
	\$ 697,974.00	\$ .00	\$	.00	\$ 697,974.00	.00%	48.33%	48.33%	06/01/2021	07/31/2021
	\$ 5,738.00	\$ 5,738.00	\$	.00	\$ .00	100.00%	49.45%	(50.55%)	01/01/2021	12/31/2021
	\$ 50,000.00	\$ 49,514.00	\$	.00	\$ 486.00	99.03%	136.89%	37.86%	01/14/2019	10/31/2020
	\$ 480,267.00	\$ 463,324.23	(\$	.00)	\$ 16,942.77	96.47%	92.71%	(3.77%)	06/01/2020	07/31/2021
	\$ 12,075.50	\$ 12,067.06	\$	.00	\$ 8.44	99.93%	100.00%	.07%	03/15/2021	06/30/2021
	\$ 26,000.00	\$ .00	\$	.00	\$ 26,000.00	.00%	79.12%	79.12%	09/15/2020	09/14/2021
	\$ 2,482,594.00	\$ 2,398,572.77	(\$	.00)	\$ 84,021.23	96.62%	80.00%	(16.62%)	07/01/2017	06/30/2022
	\$ 80,679.00	\$ 24,142.12	\$	.00	\$ 56,536.88	29.92%	1,206.06%	1,176.14%	05/28/2020	06/30/2020
	\$ 267,530.80	\$ 222,914.39	\$	.00	\$ 44,616.41	83.32%	100.00%	16.68%	07/01/2020	06/30/2021
/	\$ 40,000.00	\$ 18,790.45	S	.00	\$ 21,209.55	46.98%	54.34%	7.37%	11/23/2020	12/31/2021

#### **Other Resources**

- SARM UNM Standard Accounting Resource Manual
  - https://sarm.unm.edu/
    - Part I: UNM Finance a Framework
    - Part II: UNM Accounting Basics
    - Part III: UNM Finance: Practical Applications
- MyReports Info → Finance Reports by Business Cycle
  - https://myreportsinfo.unm.edu/finance/Reports%20by%20Business%20C ycle/index.html
- Banner Screens → Job Aids
  - http://fssc.unm.edu/job-aids.html
- Handout:
  - Useful Banner Screens Matrix

# THANK YOU FOR JOINING US! HAPPY FY22!

